







STORAGE AND DISPOSAL (5 kg, 10 kg)

Store in the closed, original container in a dry, cool, well-ventilated locked room or place and away from children, animals, food, feedstuffs, seed and fertilisers. DO NOT store for prolonged periods in direct sunlight. Shake empty bag into spray tank. DO NOT dispose of undiluted chemicals on site. Puncture or shred and bury empty containers in a local authority landfill. If no landfill is available, bury the containers below 500 mm in a disposal pit specifically marked and set up for this purpose clear of waterways, desirable vegetation and tree roots. Empty containers and product should not be burnt.

STORAGE AND DISPOSAL (50 kg)

Store in the closed, original container in a dry, cool, well-ventilated locked room or place and away from children, animals, food, feedstuffs, seed and fertilizers. DO NOT store for prolonged periods in direct sunlight. Triple or preferably pressure rinse containers before disposal. Add rinsings to spray tank. DO NOT dispose of undiluted chemicals on site. If recycling, replace cap and return clean containers to recycler or designated collection point. If not recycling, break, crush or puncture and bury empty containers in a local authority landfill. If no landfill is available, bury the containers below 500 mm in a disposal pit specifically marked and set up for this purpose clear of waterways, desirable vegetation and tree roots. Empty containers and product should not be burnt.

SAFETY DIRECTIONS

Harmful if swallowed. Will irritate the eyes. If product in eyes, wash it out immediately with water. When preparing the spray wear face shield and goggles. Wash hands after use. After each day's use, wash face shield and goggles.

FIRST AID

If poisoning occurs, contact a doctor or Poisons Information Centre (Phone Australia: 13 11 26). If swallowed, DO NOT induce vomiting. Give a glass of water. If skin contact occurs, remove contaminated clothing and wash skin thoroughly. If in eyes, hold eyes open, flood with water for at least 15 minutes and see a doctor.

MATERIAL SAFETY DATA SHEET

Additional information is listed in the Material Safety Data Sheet, which can be obtained from the supplier.

ONDITIONS OF SALE

Conquest Agrochemicals Pty. Ltd. shall not be liable for any loss, injury, damage or death whether consequential or otherwise, whatsoever or whosoever arising whether through negligence or otherwise, in connection with the sale, supply, use or application of this product. The supply of this product is on the express condition that the purchaser does not rely on Conquest skill of judgement in the purchasing or using the same and every person using this product does so at his own risk absolutely. No representative of Conquest has the authority to add or alter these.

For specialist advice in an emergency dial 1 800 033 111 24 hours Australia wide.

Batch No:

DON

APVMA Aprproval No: 59357/5/0609



ABN 84 098 814 932 Unit 1, 46 Hasser Road, Osborne Park WA 6017 Telephone (08) 9347 0500, Facsimile: (08) 9347 0

Prepared For: Conquest Agrochemicals Pty Limited 46 Hasler Rd, PERTH, WA 6017

Conquest Agrochemicals Pty Limited

APVMA Approval No: 59357/5/0609

repared By:



Name: Conquest Crossfire WG Herbicide 5kg Last Revision: 2 July 2009

Original Size: 360mm x 240mm




% Proof Sizing of actual article A3 sheet

80%

A3 sheet Copyright © 2008 Conquest Agrochemicals Pty Ltd

All rights Reserved. No part of this publication may be reproduced or transmitted in any form or by any means, electronic or mechanical, including photocopying, recording or in any information storage or retrieval system, without prior permission in writing from Conquest Agrochemicals Pty Ltd. All translation rights are reserved by the publisher Respective Trademarks and copyrights are held by the relevant owners.







STORAGE AND DISPOSAL (5 kg, 10 kg)

Store in the closed, original container in a dry, cool, well-ventilated locked room or place and away from children, animals, food, feedstuffs, seed and fertilisers. DO NOT store for prolonged periods in direct sunlight. Shake empty bag into spray tank. DO NOT dispose of undiluted chemicals on site. Puncture or shred and bury empty containers in a local authority landfill. If no landfill is available, bury the containers below 500 mm in a disposal pit specifically marked and set up for this purpose clear of waterways, desirable vegetation and tree roots. Empty containers and product should not be burnt.

STORAGE AND DISPOSAL (50 kg)

Store in the closed, original container in a dry, cool, well-ventilated locked room or place and away from children, animals, food, feedstuffs, seed and fertilizers. DO NOT store for prolonged periods in direct sunlight. Triple or preferably pressure rinse containers before disposal. Add rinsings to spray tank. DO NOT dispose of undiluted chemicals on site. If recycling, replace cap and return clean containers to recycler or designated collection point. If not recycling, break, crush or puncture and bury empty containers in a local authority landfill. If no landfill is available, bury the containers below 500 mm in a disposal pit specifically marked and set up for this purpose clear of waterways, desirable vegetation and tree roots. Empty containers and product should not be burnt.

SAFETY DIRECTIONS

Harmful if swallowed. Will irritate the eyes. If product in eyes, wash it out immediately with water. When preparing the spray wear face shield and goggles. Wash hands after use. After each day's use, wash face shield and goggles.

FIRST AID

If poisoning occurs, contact a doctor or Poisons Information Centre (Phone Australia: 13 11 26). If swallowed, DO NOT induce vomiting. Give a glass of water. If skin contact occurs, remove contaminated clothing and wash skin thoroughly. If in eyes, hold eyes open, flood with water for at least 15 minutes and see a doctor.

MATERIAL SAFETY DATA SHEET

Additional information is listed in the Material Safety Data Sheet, which can be obtained from the supplier.

ONDITIONS OF SALE

Conquest Agrochemicals Pty. Ltd. shall not be liable for any loss, injury, damage or death whether consequential or otherwise, whatsoever or whosoever arising whether through negligence or otherwise, in connection with the sale, supply, use or application of this product. The supply of this product is on the express condition that the purchaser does not rely on Conquest skill of judgement in the purchasing or using the same and every person using this product does so at his own risk absolutely. No representative of Conquest has the authority to add or alter these.

For specialist advice in an emergency dial 1 800 033 111 24 hours Australia wide.

Batch No:

DON

APVMA Aprproval No: 59357/10/0609



A5N 84 098 814 932 Unit 1, 46 Haster Road, Osborne Park WA 6017 Telephone (08) 9347 0500, Facsimile: (08) 9347 05

Prepared For: Conquest Agrochemicals Pty Limited 46 Hasler Rd, PERTH, WA 6017

Conquest Agrochemicals Pty Limited


APVMA Approval No: 59357/10/0609

repared By:



Name: Conquest Crossfire WG Herbicide 10kg Last Revision: 2 July 2009

Original Size: 360mm x 240mm




% Proof Sizing of actual article A3 sheet

Copyright © 2008 Conquest Agrochemicals Pty Ltd

All rights Reserved. No part of this publication may be repretended in the properties of the properties of

All rights Reserved. No part of this publication may be reproduced or transmitted in any form or by any means, electronic or mechanical, including photocopying, recording or in any information storage or retrieval system, without prior permission in writing from Conquest Agrochemicals Pty Ltd. All translation rights are reserved by the publisher. Respective Trademarks and copyrights are held by the relevant owners.







STORAGE AND DISPOSAL (5 kg, 10 kg)

Store in the closed, original container in a dry, cool, well-ventilated locked room or place and away from children, animals, food, feedstuffs, seed and fertilisers. DO NOT store for prolonged periods in direct sunlight. Shake empty bag into spray tank. DO NOT dispose of undiluted chemicals on site. Puncture or shred and bury empty containers in a local authority landfill. If no landfill is available, bury the containers below 500 mm in a disposal pit specifically marked and set up for this purpose clear of waterways, desirable vegetation and tree roots. Empty containers and product should not be burnt.

STORAGE AND DISPOSAL (50 kg)

Store in the closed, original container in a dry, cool, well-ventilated locked room or place and away from children, animals, food, feedstuffs, seed and fertilizers. DO NOT store for prolonged periods in direct sunlight. Triple or preferably pressure rinse containers before disposal. Add rinsings to spray tank. DO NOT dispose of undiluted chemicals on site. If recycling, replace cap and return clean containers to recycler or designated collection point. If not recycling, break, crush or puncture and bury empty containers in a local authority landfill. If no landfill is available, bury the containers below 500 mm in a disposal pit specifically marked and set up for this purpose clear of waterways, desirable vegetation and tree roots. Empty containers and product should not be burnt.

SAFETY DIRECTIONS

Harmful if swallowed. Will irritate the eyes. If product in eyes, wash it out immediately with water. When preparing the spray wear face shield and goggles. Wash hands after use. After each day's use, wash face shield and goggles.

FIRST AID

If poisoning occurs, contact a doctor or Poisons Information Centre (Phone Australia: 13 11 26). If swallowed, DO NOT induce vomiting. Give a glass of water. If skin contact occurs, remove contaminated clothing and wash skin thoroughly. If in eyes, hold eyes open, flood with water for at least 15 minutes and see a doctor.

MATERIAL SAFETY DATA SHEET

Additional information is listed in the Material Safety Data Sheet, which can be obtained from the supplier.

ONDITIONS OF SALE

Conquest Agrochemicals Pty. Ltd. shall not be liable for any loss, injury, damage or death whether consequential or otherwise, whatsoever or whosoever arising whether through negligence or otherwise, in connection with the sale, supply, use or application of this product. The supply of this product is on the express condition that the purchaser does not rely on Conquest skill of judgement in the purchasing or using the same and every person using this product does so at his own risk absolutely. No representative of Conquest has the authority to add or alter these.

For specialist advice in an emergency dial 1 800 033 111 24 hours Australia wide.

Batch No:

DON

APVMA Aprproval No: 59357/50/0609



ABN 84 098 814 932 Unit 1, 46 Hasser Road, Osborne Park WA 6017 Telephone (08) 9347 0500, Facsimile: (08) 9347 05

Prepared For: Conquest Agrochemicals Pty Limited 46 Hasler Rd, PERTH, WA 6017

Conquest Agrochemicals Pty Limited


APVMA Approval No: 59357/50/0609

repared By:



Name: Conquest Crossfire WG Herbicide 50kg Last Revision: 2 July 2009

Original Size: 360mm x 240mm



% Proof Sizing of actual article A3 sheet

80%

Copyright © 2008 Conquest Agrochemicals Pty Ltd

All rights Reserved. No part of this publication may be reproduced or transmitted in any form or by any means, electronic or mechanical, including photocopying, recording or in any information storage or retrieval system, without prior permission in writing from Conquest Agrochemicals Pty Ltd. All translation rights are reserved by the publisher Respective Trademarks and copyrights are held by the relevant owners.



In a Transport Emergency

Dial

000

Police or Fire Brigade

FOR SPECIALIST ADVICE
IN AN EMERGENCY DIAL
1800 033 111
ALL HOURS AUSTRALIA WIDE

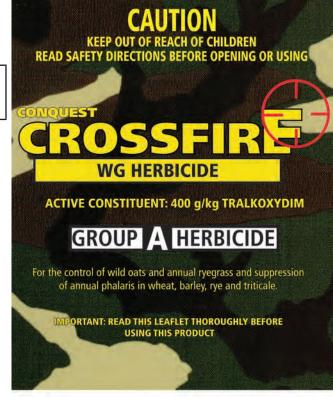


Conquest Agrochemicals Pty Ltd.

ABN 84 098 814 932 Unit 1, 46 Hasler Road Osborne Park, WA 6017

Telephone (08) 9347 0500 Facsimile: (08) 9347 0551

APVMA Approval No: 59357/0609





Conquest Agrochemicals Pty Ltd.

ABN 84 098 814 932

Unit 1, 46 Hasler Road , Osborne Park WA 6017

Telephone (08) 9347 0500, Facsimile: (08) 9347 0551

RESTRAINTS:

DO NOT apply to weeds or crops under stress due to severe frost, drought, water logging, low soil fertility, pre-emergent herbicides, insects or diseases. **DO NOT** use boomless jets or misters.

DO NOT apply if rain is expected within a half-hour.

CROPS	WEEDS CONTROLLED	WEED STAGE	STATE	RATE/ha	CRITICAL COMMENTS
Wheat, Barley, Rye, Triticale	Wild Oats	Growing actively at 2-4 leaf (pre-tillering)	Qld, NSW, Vic, Tas,	300g *	Apply in first 4-6 weeks to unstressed crops and weeds when the majority of crop plants have 2 leaves. Application to lush crops may increase likelihood of yellowing and/or growth retardation.
			SA, only	380g *	Apply in first 4-6 weeks to unstressed crops and weeds when the majority of crop plants have 3 leaves. This is the minimum rate if tank mixing with listed broadleaf herbicides.
				430g *	Apply in first 4-6 weeks when the majority of crop plants have 3 leaves. Use this rate under dry soil conditions or if applying during August onwards. Use of Conquest Yakka Spray Tank Adjuvant at 1L per 100L may improve weed control under these conditions.
		Growing actively up to early tillering (Maximum of 2 tillers)		500g *	Use where application is delayed. Do not apply to pre-tillered crops. Use of Conquest Yakka Spray Tank Adjuvant at 1L per 100L may improve weed control if soil is dry or if applying during August onwards.
	Wild Oats and Annual ryegrass in mixed infestations	Growing actively at 2- 4 leaf (pre-tillering)	NSW, Vic, Tas, SA, Only	380g *	Use when wild oats predominate. Do not apply to crops with less than 3 leaves. Use of Conquest Yakka Spray Tank Adjuvant at 1L per 100L may improve weed control if soil is dry or if applying during August onwards.
		Growing actively up to early tillering (maximum of 2 tillers)		500g *	Do not apply to pre-tillered crops. Use of Conquest Yakka Spray Tank Adjuvant at 1L per 100L may improve weed control if soil is dry or if applying during August onwards.
		Growing actively at 2- 4 leaf (pre-tillering)		380 – 500g *	Do not apply to tillered ryegrass. Use spray volumes of 70-100L/ha may assist control. Tank mixes of the lower rate with listed broadleaved herbicides may reduce ryegrass control.

CROPS	WEEDS CONTROLLED	WEED STAGE	STATE	RATE/ha	CRITICAL COMMENTS	
Wheat, Barley, Rye, Triticale	Annual phalaris (suppression only of Paradoxa grass, Lesser canary grass)	Growing actively at 2- 4 leaf (pre-tillering)	NSW, Vic, Tas, SA, Only	380 – 500g *	Preferably apply within 6 weeks of sowing when weeds are at the 2 to 4 leaf stage and growing actively. Do not apply to tillered annual phalaris. The higher rate may give more reliable results. Use of spray volumes of 70 – 100 L/ha may assist control. Tank mixes with listed broadleaved herbicides may reduce annual phalaris control. Paradoxa grass is more sensitive than lesser canary grass. Do not apply to crops with less than 3 leaves.	
Wheat, Barley (except Moondyne	Wild Oats	Growing actively at 2- 4 leaf (pre-tillering)	WA only	250g *	Apply in first 4-6 weeks to unstressed crops and weeds when the majority of crop plants are at growth stage Z12. Application to lush crops may increase likelihood of yellowing and/or growth retardation.	
Yagan) Rye Triticale		Growing actively up to early tillering (Maximum of 2 tillers)		380g *	Use where application is delayed and the majority of crop plants are at growth stage Z13. This is the preferred rate for dense wild oat populations. Use this rate if tank mixing with listed broadleaf herbicides.	
	Wild Oats and	Growing actively up to early tillering (Maximum of 2 tillers)		380g *	Use when wild oats predominate. Apply when the majority of crop plants are at growth stage Z13.	
	Annual ryegrass in mixed infestations	Growing actively at 2- 4 leaf (pre-tillering)				Do not apply to tillered ryegrass. Use of higher spray volumes may assist control. Tank mixes with listed broadleaved herbicides may reduce ryegrass control.

*ALWAYS ADD CONQUEST YAKKA SPRAY TANK ADJUVANT. THE NORMAL RATE IS 750 mL PER 100 L SPRAY SOLUTION. INCREASE THE RATE TO 1 L PER 100 L UNDER DRYING CONDITIONS. ALWAYS USE 1 L PER 100 L FOR AERIAL APPLICATION.

NOT TO BE USED FOR ANY PURPOSE, OR IN ANY MANNER, CONTRARY TO THIS LABEL UNLESS AUTHORISED UNDER APPROPRIATE LEGISLATION.

WITHHOLDING PERIOD:

DO NOT GRAZE OR CUT FOR STOCK FOOD FOR 14 DAYS AFTER APPLICATION.

GENERAL INSTRUCTIONS 4

GROUP A HERBICIDE

Conquest Crossfire WG Herbicide is a member of the cyclohexanedione group of herbicides. The product has the inhibition of acetyl-coA carboxylase mode of action. For weed resistance management, the product is a Group A Herbicide.

Some naturally occurring weed biotypes resistant to the product and other Group A Herbicides may exist through normal genetic variability in any weed population. The resistant individuals can eventually dominate the weed population if these herbicides are used repeatedly. These resistant weeds will not be controlled by this product or any other Group A herbicides.

Since the occurrence of resistant weeds is difficult to detect prior to use, Conquest Agrochemicals Pty Ltd accepts no liability for any losses that may result from the failure of this product to control resistant weeds.

MIXING

Only use sprayers in good working condition with high capacity agitation. Ensure the sprayer is cleaned according to the label instructions on the product used prior to Conquest Crossfire WG Herbicide. Use only clean water for the spray solution. Ensure that all in-line strainer and nozzle screens in the sprayer are 100 mesh or coarser. DO NOT use cartridge or disc filters after the spray tank outlet, or have two (or more) filters directly after each other anywhere in the system. Begin to fill spray tank with clean water, and engage agitator. Agitation must be continued throughout the entire mixing and spraying procedure. When the sprayer is half full of water, add Conquest Crossfire WG Herbicide slowly to the spray tank through the tank opening or through a hopper designed to handle granules. The hopper should be dry before adding Conquest Crossfire WG Herbicide granules.

- DO NOT premix Conquest Crossfire WG Herbicide.
- Add the total required amount of Conquest Crossfire WG Herbicide from all cartons first, prior to adding other herbicides or Conquest Yakka Spray Tank Adjuvant adjuvant.
- Wait at least one minute after the last of the Conquest Crossfire WG Herbicide has been added to the tank to allow for complete dispersion of the granules.
- Add the recommended broadleaf weed herbicide or insecticide next if tank mixing.
- Slowly add Conquest Yakka Spray Tank Adjuvant to the tank last, in at least 10 times its volume of water especially where a suction (filling) probe or hopper is used.
- Continue to fill tank to desired level with water.

Ground Equipment

Apply in a spray volume of 50 - 150 litres of water per hectare at a pressure of 250 - 350 kPa to ensure proper dispersion and spraying characteristics of the Conquest Crossfire WG Herbicide spray mix. Use flat fan nozzles such as Spraying Systems 110-01, 110-015, 110-02 or equivalent sizes from other manufacturers. DO NOT use 110-03 or bigger nozzles with Conquest Crossfire WG Herbicide. DO NOT use floodjet nozzles, boomless jets or misters or controlled droplet application equipment. Nozzles may be angled forward 45° to enhance penetration of the crop and provide better coverage. Always ensure that agitation is continued until spraying is completed even if stopped for brief periods of time. If the agitation is stopped for more than 5 minutes re-suspend the spray solution by running on full agitation until the settled particles are fully re-suspended, prior to spraying. The spray mixtures of Conquest Crossfire WG Herbicide and Conquest Yakka Spray Tank Adjuvant may be left overnight without loss of efficacy provided the settled product is completely re-suspended by stirring and/or agitation prior to re-use.

Aerial Equipment

Apply through boom or Micronair units in 20-30 litres of water per hectare. The use of the higher volume is preferred due to more reliable results. Droplet size should be 200 - 250 microns (VMD) and swath width should not be wider than recommended for type of plane and application unit. Weed control following aerial application may not be as good as from ground application.

Crop Safety

Conquest Crossfire WG Herbicide is applied to stressed crops or treatment is followed by stress or if crop plants have less than 2 true leaves (Z12), yellowing or growth retardation may occur. Crops normally recover without loss in yield. Avoid double spraying (overlap).

Plant back Periods

DO NOT plant sorghum, maize or rice for a period of four weeks after application of Conquest Crossfire WG Herbicide. Allow at least 10 days between application of Conquest Crossfire WG Herbicide and any other herbicide, except Ally for which the interval should be 14 days after Conquest Crossfire WG Herbicide. Allow at least 10 days between application of Conquest Crossfire WG Herbicide and any fertiliser treatment.

Compatibility 6

For broadleaved weed control, Conquest Crossfire WG Herbicide may be mixed as below.

State	Conquest Crossfire WG Herbicide g/ha	Co-herbicide maximum L/ha			
Qld, NSW, Vic, SA only	380-500g	Quattro®, Buctril®MA	1.0 - 1.4		
Γ	380-500g	Polo®, MCPA ester	0.5 / 1.0		
Γ	380-500g	Tigrex® (Mixture may cause temporary chlorosis)	0.8		
	380-500g	Lontrel®	0.3		
Γ	380-500g	Eclipse®	7g		
WA only	380g	Quattro®, Buctril®MA	1.0		
	380g	Polo® MCPA ester *Note restriction on Kulin.	0.5*		
Γ	380g	Tigrex® (Mixture may cause temporary chlorosis)	0.8		
	380g	Lontrel®	0.3		
Γ	380g	Eclipse®	7g		

DO NOT mix Conquest Crossfire WG Herbicide with 2,4-D, MCPA amine, dicamba or Ally (Metsulfuron-methyl). Allow at least 10 days between application of Conquest Crossfire WG Herbicide and herbicides containing 2,4-D, MCPA amine, dicamba or similar actives. Allow at least 14 days between application of Conquest Crossfire WG Herbicide and Ally (Metsulfuron-methyl). Conquest Crossfire WG Herbicide should be applied prior to the broadleaved herbicides.

Insecticides

Conquest Crossfire WG Herbicide is compatible with Ambush, Dominex, Imidan, Karate and Saboteur.

PROTECTION OF CROPS, NATIVE AND OTHER NON-TARGET PLANTS:

DO NOT apply under weather conditions or from spraying equipment, which may cause spray to drift onto nearby susceptible plants, cropping lands or pastures.

PROTECTION OF LIVESTOCK, WILDLIFE, FISH, CRUSTACEANS AND ENVIRONMENT

Moderately hazardous to fish. DO NOT contaminate streams, rivers or waterways with the product or used containers.

STORAGE AND DISPOSAL

Store in the closed, original container in a dry, well-ventilated locked room or place and away from children, animals, food, feedstuffs, seed and fertilisers. DO NOT store for prolonged periods in direct sunlight. The method of disposal of the container depends on the container type. Read the Storage and Disposal instructions on the label that is attached to the container.

SAFETY DIRECTIONS 7

Harmful if swallowed. Will irritate the eyes. If product in eyes, wash it out immediately with water. When preparing the spray wear face shield and goggles. Wash hands after use. After each day's use, wash face shield and goggles.

FIRST AID

If poisoning occurs, contact a doctor or Poisons Information Centre (Phone Australia: 13 11 26). If swallowed, DO NOT induce vomiting. Give a glass of water. If skin contact occurs, remove contaminated clothing and wash skin thoroughly. If in eyes, hold eyes open, flood with water for at least 15 minutes and see a doctor.

MATERIAL SAFETY DATA SHEET

Additional information is listed in the Material Safety Data Sheet, which can be obtained from the supplier.

CONDITIONS OF SALE

Conquest Agrochemicals Pty. Ltd. shall not be liable for any loss, injury, damage or death whether consequential or otherwise, whatsoever or whosoever arising whether through negligence or otherwise, in connection with the sale, supply, use or application of this product. The supply of this product is on the express condition that the purchaser does not rely on Conquest skill of judgement in the purchasing or using the same and every person using this product does so at his own risk absolutely. No representative of Conquest has the authority to add or alter these.



APVMA Approval No: 59357

Application Number: 42984

File Name: 59357_42984_Booklet_MPL_V1.pdf

Product Name: Conquest Crossfire WG Herbicide

Pack Size: Booklet

Dimensions: 170mm x 120mm

Print Size: A4 - 100%